2020 Benchmark Report

Date printed: 10/08/2020

Kodak Alaris Australia Pty Ltd

PRIMARY INDUSTRY SECTOR Electronics PACKAGING SUPPLY CHAIN POSITION Importer / Supplier TURNOVER Small [up to \$50 million] ABN 26 164 376 881

INTRODUCTION

For the 2020 APCO Annual Report, your organisation has obtained the following scores:

Core criteria: 46%, Performance Level 3 - Advanced

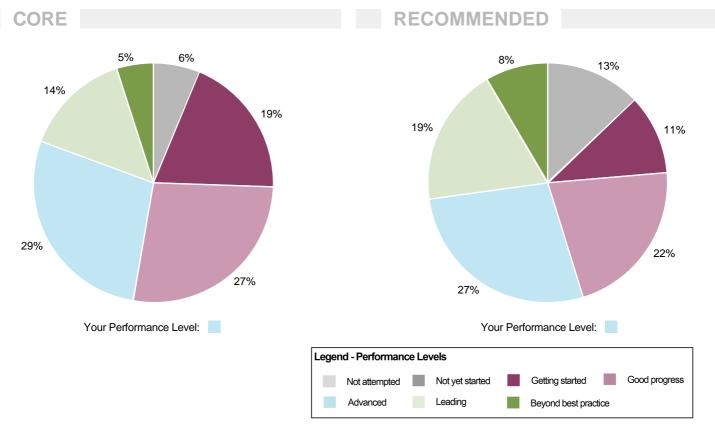
Recommended criteria: 47%, Performance Level 3 - Advanced (based on 3 of 6 recommended criteria attempted by your organisation).

This report is generated from the results of APCO Members who submitted their 2020 APCO Annual Report by 3rd August 2020. This allows you to benchmark your performance against fellow APCO Members, including by your industry sector, supply chain position and turnover bracket. For your organisation's detailed individual results, please refer to your 2020 *Performance Summary*.

OVERALL CORE AND RECOMMENDED RESULTS

The pie charts below illustrate how your organisation performed in comparison to **all Brand Owner APCO Members**. For the 2020 APCO Annual Report, the total average score for core criteria was 38%.

Performance Levels: Not yet started (=0%), Getting started (1% to 20%), Good progress (21% to 40%), Advanced (41% to 60%), Leading (61% to 80%), Beyond best practice (81% to 100%).





2020 Benchmark Report

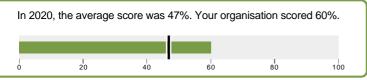
APCO Kodak Alaris Australia Pty Ltd

RESULTS BY CRITERIA


The information detailed below has been gathered from the results achieved by all Brand Owner APCO Members.

LEADERSHIP

1.1 Packaging Sustainability Strategy (Core)

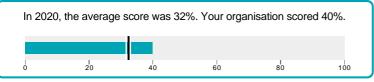


1.3 Consumer Engagement (Recommended)

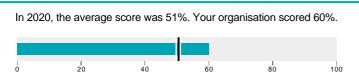


OUTCOMES

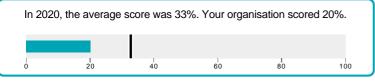
2.1 Packaging Design & Procurement (Core)

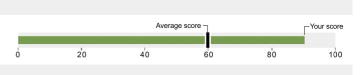


2.3 Recycled & Renewable Materials (Core)




2.5 Consumer Labelling (Recommended)






1.2 Closed-Loop Collaboration (Core)



1.4 Industry Leadership (Recommended)



2.2 Packaging Materials Efficiency (Core)


In 2020, the average score was 40%. Your organisation scored 40%.



2.4 Post-consumer Recovery (Core)

In 2020, the average score was 47%. Your organisation scored 80%.					
Ů	20	40	60	и 80	100

2.6 Product-packaging Innovation (Recommended)



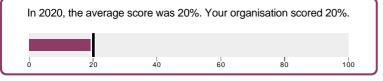


APCO Kodak Alaris Australia Pty Ltd


2020 Benchmark Report

OPERATIONS

3.1 Business-to-Business Packaging (Core)



3.3 Supply Chain Influence (Recommended)

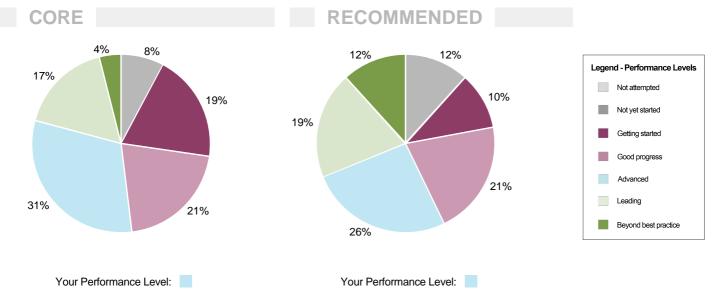


RESULTS BY SECTOR

The pie charts below illustrate how your organisation performed in comparison to fellow APCO Members in your recorded industry sector, supply chain position and turnover bracket.


INDUSTRY

The pie charts below illustrate how your organisation performed in comparison to fellow APCO Members in the Electronics sector.





3.2 On-site Waste Diversion (Recommended)

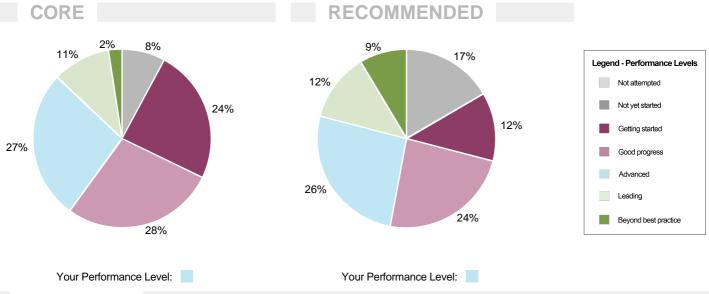


APCO Kodak Alaris Australia Pty Ltd

2020 Benchmark Report

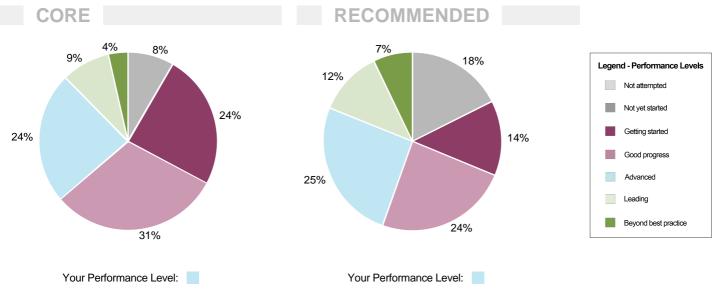
SUPPLY CHAIN

The pie charts below illustrate how your organisation performed in comparison to fellow APCO Members in the **Importer / Supplier** supply chain position.



TURNOVER

The pie charts below illustrate how your organisation performed in comparison to fellow APCO Members in the **Small [up to \$50 million]** turnover bracket.



DISCLAIMER

The copyright owners of this report are The Australian Packaging Covenant Organisation (APCO) and the University of Technology Sydney (UTS). The data contained within this report is owned exclusively by APCO. This report (including all text, images and attachments) has been prepared for the exclusive use and benefit of the copyright holders and each addressee(s) only. The copyright owners give their consent and grant a limited licence to each addressee(s) for the use of this report, in its entirety, to be reproduced, distributed and communicated to third parties or made public at the discretion of the addressee(s). All other rights are strictly reserved. The addressee(s) is not permitted to reproduced, distribute or communicate separate subsections, images or individual pages of this report. The report can only be reproduced, distribute or contained in this report does not constitute investment or business advice and addressee(s) should not rely on the information for such purposes. All addressee(s) should obtain their own independent advice before making any financial decisions based on the information included in this report. 2017-2020 ©.

Suite 1102, Level 11, 55 Clarence Street, Sydney, NSW, 2000 🔁 (02) 8381 3700 📼 apco@packagingcovenant.org.au



APCO Annual Reporting Tool © 2017-2020 Page 4 of 4



Institute for Sustainable Futures